



PALS Quilt Guild Meeting

November 6, 2017 6:30 pm Meeting Fellowship Reformed Church 4200 Apple Ave. Muskegon

2017-2018 PALS Board

Chairperson

Joy Lamphere*

Co-Chairpersons

LouAnn Mrotz*
Jami Harwood*

Secretary

Nancy Boxer*

Treasurer

Mary Warden*

Asst. Treasurer

Suzette Mattson*

Newsletter

Deb Taylor*

Resources

Kathy Myers*

Marketing

Deb Tilton* & Sue Webb

Membership

Karen Benham & Lisa Schooley

Historian

Kathy Preston

Charity Quilts

Jan Alder & Sheila Baldwin

Library

Barb Reynolds

Bee Keeper

Su Palmer

Lighthouse Liaison

Kay Wilton

Quilt Show (2019)

Kathy Johnson Marilyn Suchecki Carla Redenius

*Denotes Director
Next Board Meeting
November 27, 2017 6:30 PM
Next Newsletter Deadline

November 15, 2017 quilterscafe278@yahoo.com

Patchers at the Lakeshore News

www.palsquiltguild.org

November 2017

From Your Chair-Joy Lamphere

Thanksgiving is here!

This month we set aside a day for being thankful for the blessings we have experienced. While we may celebrate by overeating turkey and pie and watching football, the day is usually celebrated with those we love. That is a great place to start in my list of blessings, being able to gather with my family and friends this month. A warm house and good food make up the setting for meeting together.

I'm thankful for my quilting family here in PALS quilt guild. While we may not share a Thanksgiving meal or watch football together, we gather every month and share our new projects, learn new processes, and enjoy being together.

This also applies when designing quilts; we often go to our favorites (friends and family). We pull our favorite color combinations, buy more of the prints that make our hearts sing and rush to the store to buy the newest fabrics from that designer we've been following on social media (great food). We gather them together in the perfect setting and then choose the quilting to enhance the design (warm home).

Treasure your families and friends this month; they make quilting and everything worthwhile.

Meeting Cancellation Information

In case of inclement weather, notifications will be sent to WZZM-TV and WOOD-TV stations. If at all possible, an Email blast will be sent to members who receive their newsletters via email.


November 6, 2017- PALS University

Join us for an evening of learning – all topics are part of our passion – quilting! From English Paper Piecing to making a label for your quilt, you will be introduced to topics and techniques to hone your skills. Instructors include: Deb Tilton, Darla Parks, Kathy Preston and many more!



December 4, 2017- Christmas Potluck

Coming soon! Join with our guild family in a Christmas Potluck. We will enjoy a time of fellowship, gather gifts for Toys for Tots and eat all the lovely creations that our guild members prepared. Watch for assignments in next month's newsletter ... Hope to see you all there!



Charity Quilts

Jan Alder & Sheila Baldwin

Thank you to Jill at **Quilted Memories** on for hosting the Charity Quilt Sew-in on **Tuesday October 24th.** We had a great time and made several quilts and tops. If you didn't make it, you missed out on tons of fun. Be sure to watch for information for the next event and join the fun.







Nominations for 2018

Volunteers are needed for our 2018 Board. This is a wonderful opportunity for you to step forward and become a part of PALS board. You will have the chance to meet new friends, help your guild, and be involved in making decisions for the guild.

We also need a person or two for Marketing. This job is responsible for giving our members a chance to purchase quilting items, books, patterns, and specialty items such as totes, sweat shirts, insulated mugs, and more.

Think about the position that best suits you. Call Kathy 231 798-3952

November is Membership Month

EASY INSTRUCTIONS

- 1. Clip the dues form below.
- 2. Fill it out completely-please print all information clearly, especially your email address.
- 3. Write a check for **\$25**, payable to PALS, or bring the exact amount (\$25) in cash. If you would like the newsletter mailed to you it will be \$30.
- 4. Bring the form and your payment to the November guild meeting.
- 5. Turn in at the membership table.

Once again, we will be holding a drawing for a beautiful gift basket with a lot of quilting goodies. Every person who renews their membership dues at the November general meeting will be entered into the drawing which will be held at the end of the meeting.

Our dues help with the cost of our speakers/instructors, our summer picnic, our Christmas potluck, and many, many more things that our guild does every year. We are so fortunate to have such an active guild, and much of this is due to our members paying their dues in a timely fashion.

PLEASE PRINT ALL INFORMATION CLEARLY							
Renewing Member	New Mem	ber					
Name							
(Last)	(First)	(Nickname-	-If Preferred)				
Street Address		Citv	ZIP				
Phone	Email						
How do you	prefer to receive yo	our newsletter? Email	US Mail				
	FOR MEME	BERSHIP CHAIR					
Cash	Check	Check#	Date				
		Cianatura					

Time to get started on our AQS Ultimate Guild Challenge 2018 quilts!

The challenge is "What is YOUR Modern?" PALS Guild Challenge rules:

Your Quilt must

- o be 30" wide by 45" long
- use ONLY solid fabrics
- o not be embellished

From the American Quilter's Society Rules:

"The Ultimate Guild Challenge: Width 30" to 60"; Length 30" or more. This challenge honors the results of a quilt guild's challenge to its members. The guild issues its own challenge to its members, choosing rules, fabrics, themes, or whatever! The top eight (8) quilts from the guild are submitted as one entry to The Ultimate Guild Challenge. One entry submission per guild (include theme, challenge description and rules, contact information, and guild photo). Each individual can stitch or quilt on only one challenge quilt for one guild. Information (title of quilt and size) for each of the eight (8) quilts including full and detail images of each quilt. Each guild may submit quilts online at www.quiltweek.com/contest. Information (title of quilt and size) for each of the eight (8) quilts including full and detail images of each quilt." To help in designing your Modern Quilt:

The Modern Quilt Guild defines modern quilts as ~

"Modern quilts are primarily functional and inspired by modern design. Modern quilters work in different styles and define modern quilting in different ways, but several characteristics often appear which may help identify a modern quilt. These include, but are not limited to: the use of bold colors and prints, high contrast and graphic areas of solid color, improvisational piecing, minimalism, expansive negative space, and alternate grid work. 'Modern traditionalism' or the updating of classic quilt designs is also often seen in modern quilting."

"What Defines a Modern Quilt?" blog post with some good information and visuals: https://www.seasonedhomemaker.com/what-defines-a-modern-quilt/

For more information or to join in the fun, contact Darla Parks <u>elegantstitcheslongarmquilting@yahoo.com</u> or Joy Lamphere <u>shout4joy.geo@yahoo.com</u>







Waiting for Spring Mystery Quilt

Clue One

Fabric D:

- Cut 14 strips 3 ½" X WOF
- ❖ Subcut 7 strips into 84~ 3 ½" squares set aside remaining 3 ½" strips in a zip bag labeled Clue #4d

Fabric A:

- ❖ Cut 15 strips 2 ½" X WOF
- ❖ Subcut 10 strips into 168 ~ 2 ½" squares set aside remaining 2 ½" strips in a zip bag labeled Clue #4a
- ❖ Mark diagonal line across the center of the 168 ~ 2 ½" A squares Sew 2 Fabric A squares, one at a time, to adjacent corners of each Fabric D square (total 84), sewing directly on the diagonal line.





Trim corner triangles, leaving a 1/4" seams and pressing them square as shown.

Label a zip bag **Clue #1** and store these units in the bag.







Fabric C:

- Cut 2 strips 3 ½" X WOF
- ❖ Subcut strips into 21 ~ 3 ½" squares set aside in a zip bag labeled Clue #2

©2017 Shout4Joy – used by permission





January, just the word causes us to go....Brrrrr.....At this time of year we all long for the arrival of spring; sunshine, flowers, birds singing, warmer temperatures and NO SNOW. Come start the new year by refueling your spirit, kick back, relax and unwind in the beautiful lodge of Maranatha Bible & Missionary Conference. Imagine a whole weekend of no cooking, cleaning, or laundry, but instead filled with being pampered and able to do what you love; "quilt until you wilt" at the Living Threads 2018 Ladies Quilt Retreat. Oh, pure joy!


Your weekend will begin by being greeted by some handsome and strong gentlemen waiting to unload your sewing machine and suitcase as you drive under Maranatha's covered entry. You will then begin 48 hours with the camaraderie of other quilt lovers just like you surrounded by God's beautiful creation along Lake Michigan! Your experience will include two nights lodging, six meals, and wonderful fellowship with other sisters in Christ.

Maranatha Bible & Missionary Conference

Living Threads • 100 S. Pine St., #145 • Zeeland, MI 49464
Phone: 616-748-6505 • email: office@livingthreadsministry.org

Name:			_
Name I would like on my Retreat name tag:			
Address:			
City:			
Phone:	Email:		
Roommate Request:			
Food Allergies:			
EMERGENCY CONTACTS: ** TWO REQUIRED	**		
Name:	PI	none #:	
Name:	PI	none #:	

Registration form and deposit are required to guarantee your spot for the retreat. Balance is due before December 31, 2017. \$50.00 is a nonrefundable registration fee. ** Refunds allowed only if your spot is transferable **					
ACCOMMODATIONS:					
Double Occupancy	\$315.00				
Single Occupancy	\$420.00				
	·				
PROJECT PATTERNS:					
1. Garden Spools – 20" x 44" tablerunner	\$7.00				
2. Mini Stitch – 22-1/2" x 28-1/4" wallhanging	\$6.50				
3. Spring is in the Air – 50" x 65" quilt	\$7.50				
 Flowers for NaNa Girl – quilt (Scrap Basket Sensations book) 	\$17.50				
56-1/2"x66-1/2" -or- 45"x 54-1/2" size (please check one)					
	TOTAL	\$			
*Cash, Checks, Mastercard, or Visa accepted	DEP.				
	BAL.	\$			





Quilted Memories Inc

Quality Fabrics • Supplies • Machine Quilting • Classes

9919 Business US 31 • Montague, MI 49437 231-893-0096 • www.quiltedmemoriesmi.com

"Helping you create tomorrow's treasures"

Visit our website often for updated classes, events and sales:









Come Sew With Us





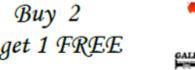
20 - 40% OFF



Expires 12/31/17

Vacuum Bags

Buy 2



Sewing Machine Repair

FREE Clean and Oil

Includes

Cleaning & oiling of any household machine Check tension

Check feed mechanisms

Delint race



Vacuum Repair Tune-Up FREE Belt and Bag

Includes

Cleaning, oil, lube Suction test

Inspect all moving parts

Inspect electrical system

Tune-Up of a standard upright

Reg. \$49.95

With \$24.95

Expires 12/31/17



Grand Rapids

3933 Plainfield (Next to Big Apple Bagels)

616-363-1911

Wyoming 5316 Clyde Park Suite E (Behind Amies)

616-531-4373

Toll Free 888-363-1911

Muskegon

1910 Apple Ave (Quarter Apple Mall) 231-773-8494

Lansing (Frandor Mall)

517-333-0500

www.gallsewingvac.com



Knowledgeable People

Fun Classes

Great Sewing Machines

www.lakeshoresewing.com

Too Cute to Spook!

Join Certified Kimberball Instructor Jennifer Kaulius for this terrific two-day event where you will complete 6 different projects.

You'll learn multi-hoop techniques, how to appliqué and paper piece in the hoop, placing zippers and more. You'll receive a class kit that includes all your supplies (fabric, ribbon, zippers, pillow forms, etc.), full color instructions, all project designs, an event collectible pin and more. We even include lunch!

\$199 includes everything needed. Classroom machines are available on a first come, first served basis.

Muskegon Lakeshore Sewing Sept. 29 & 30, 9:30 a.m.-4:30 p.m.





Discount for guild members!

Show us this ad and receive 15% off your total purchase of regularly priced items. Offer not applicable to classes.

PALS0917